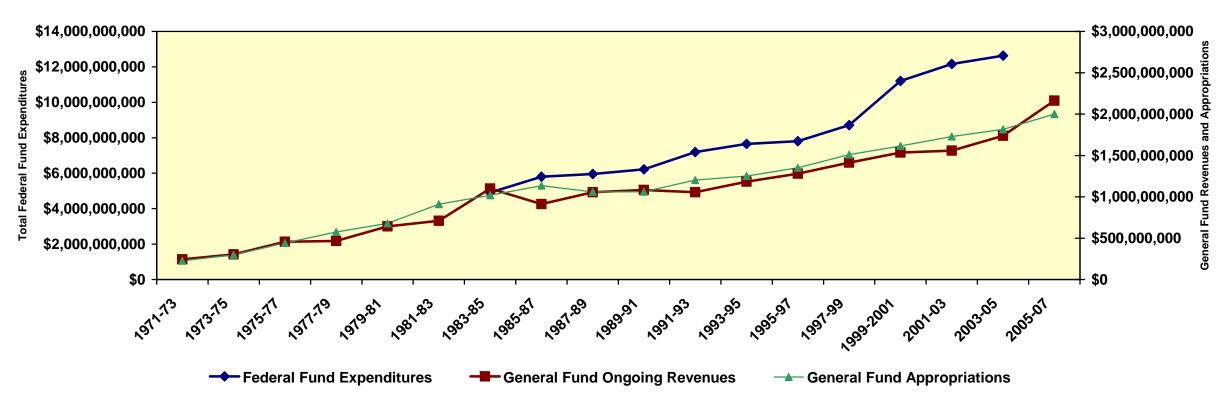
STATE REVENUES AND SELECTED ECONOMIC INDICATORS - HISTORICAL COMPARISON

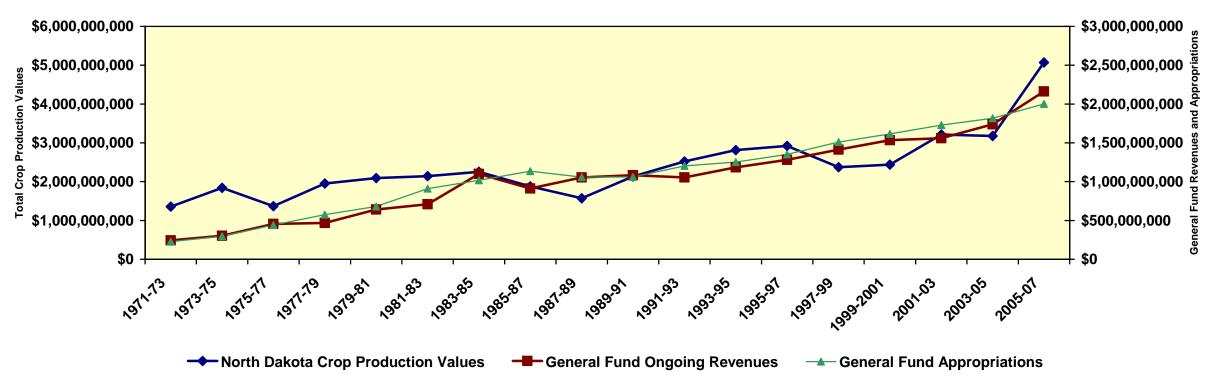
The following charts provide a historical comparison of selected economic indicators for North Dakota to general fund appropriations and ongoing general fund taxes and fee collections, including collections from sales tax, motor vehicle excise tax, individual and corporate income tax, and other ongoing revenues:

Comparison of Federal Fund Expenditures and General Fund Ongoing Revenues and Appropriations



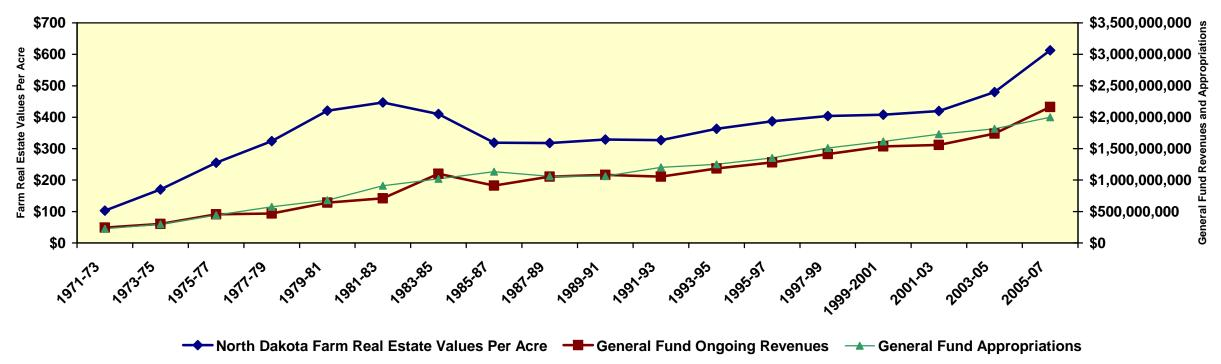
NOTE: The source of information for federal fund expenditures is the *United States Census Bureau Consolidated Federal Funds Report* for fiscal years 2000 and 2006. Federal fund expenditures include retirement and disability, other direct payments, grants, procurement contracts, and salaries and wages, but does not include direct loans, guaranteed loans and insurance, interest paid on federal government debt, travel expenses when not provided under procurement contracts, and international payments and foreign aid.

Comparison of North Dakota Crop Production Values and General Fund Ongoing Revenues and Appropriations



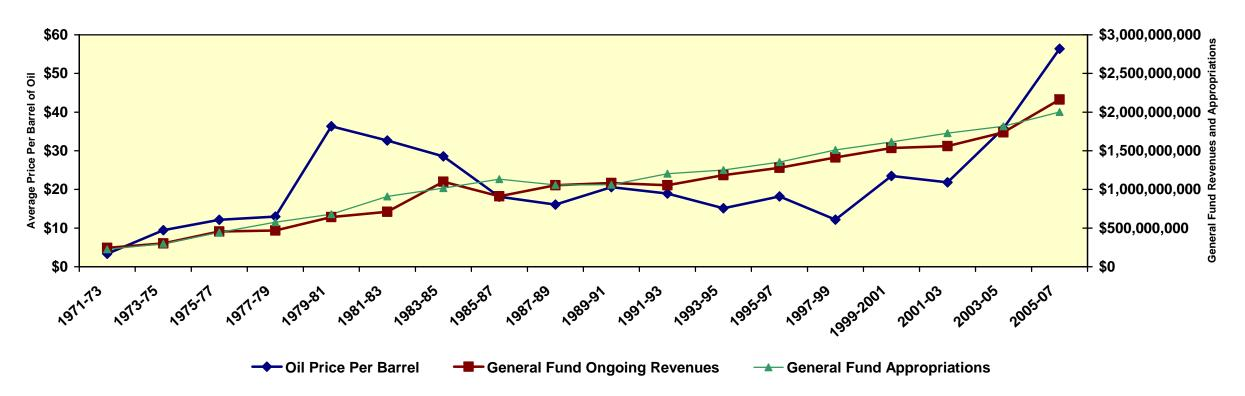
NOTE: The source of information for crop production values is the United States Department of Agriculture (USDA) National Agricultural Statistics Service, North Dakota Field Office. Crop production values include values for corn, barley, oats, wheat, rye, flaxseed, soybeans, edible beans, edible peas, lentils, potatoes, sunflower, canola, hay, sugar beets, and miscellaneous crops.

Comparions of North Dakota Farm Real Estate Values Per Acre and General Fund Ongoing Revenues and Appropriations



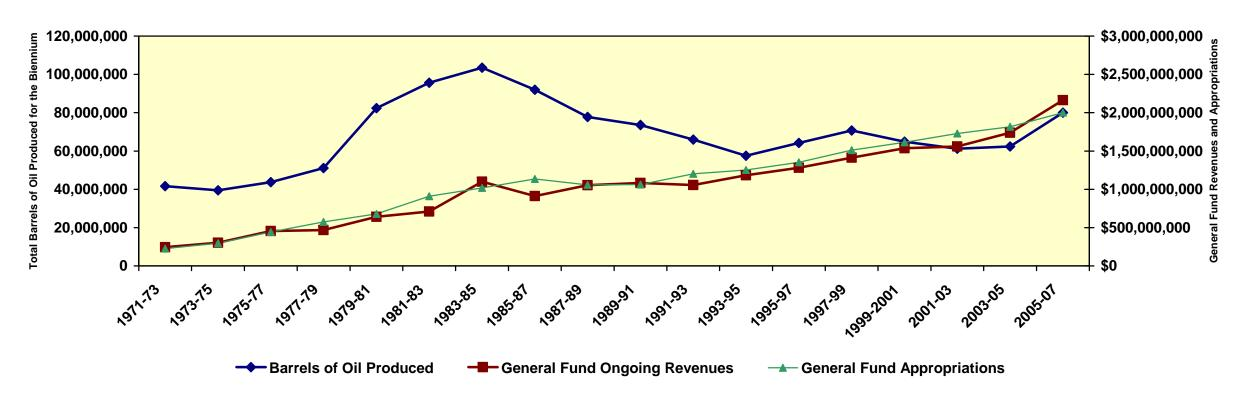
NOTE: The source of information for farm real estate values is the Farm Real Estate: Historical Series Data, 1950-92, Statistics Bulletin No. 855 and the USDA National Agricultural Statistics Service.

Comparison of Prices Per Barrel of Oil in North Dakota and General Fund Ongoing Revenues and Appropriations



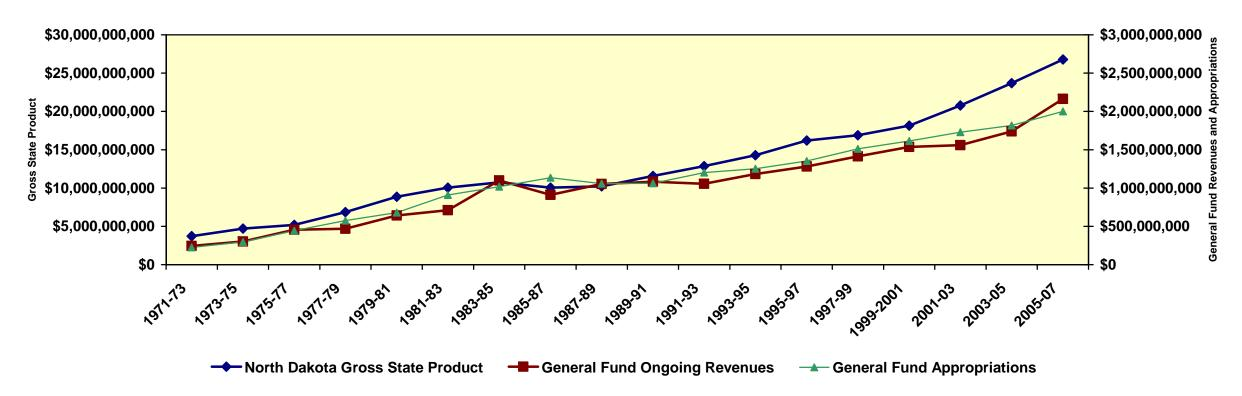
NOTE: The source of information for oil price per barrel is the Industrial Commission, Department of Mineral Resources.

Comparison of North Dakota Oil Production and General Fund Ongoing Revenues and Appropriations



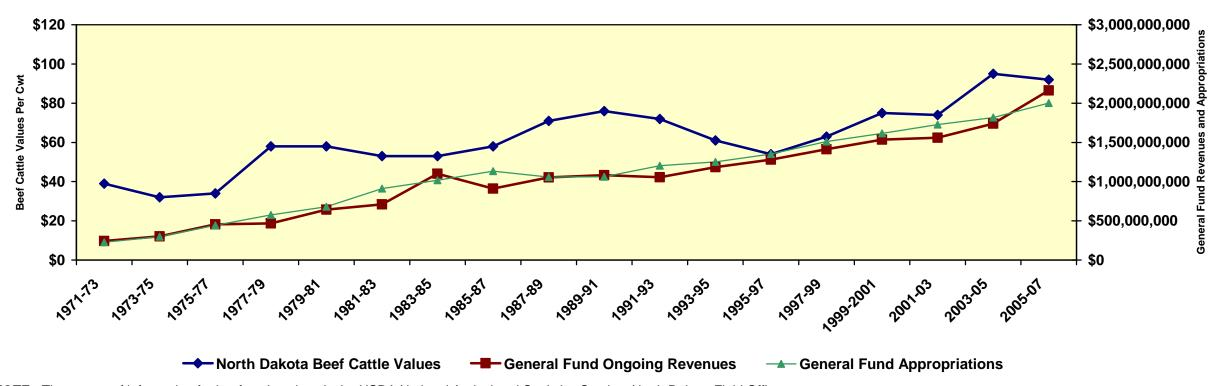
NOTE: The source of information for oil production is the Industrial Commission, Department of Mineral Resources.

Comparison of North Dakota's Gross State Product and General Fund Ongoing Revenues and Appropriations



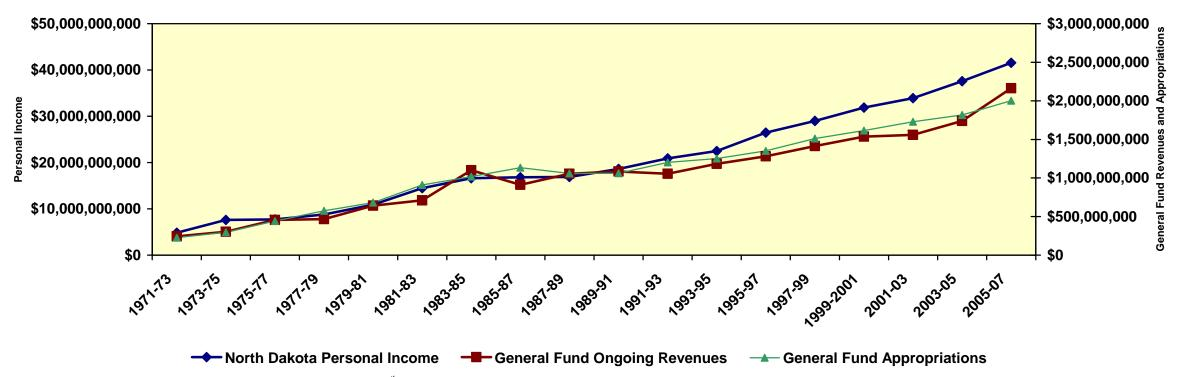
NOTE: The source of information for gross state product is the United States Department of Commerce, Bureau of Economic Analysis.

Comparison of Beef Cattle Values Per Cwt and General Fund Ongoing Revenues and Appropriations



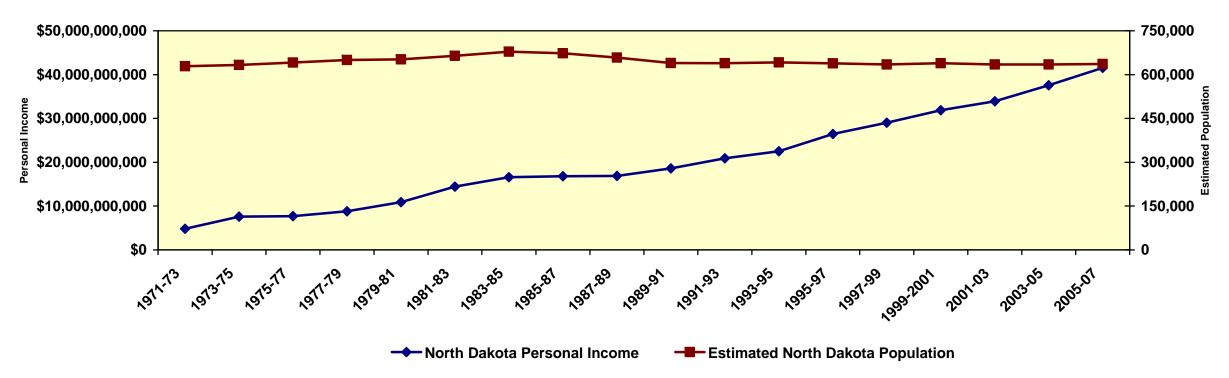
NOTE: The source of information for beef cattle values is the USDA National Agricultural Statistics Service, North Dakota Field Office.

Comparison of North Dakota Personal Income and General Fund Ongoing Revenues and Appropriations



NOTE: The source of information for personal income is the 60th Legislative Assembly Analysis of Legislative Changes to the Executive Budget 2007-09 Biennium--a report to the Legislative Council, May 2007.

Comparison of North Dakota Personal Income and North Dakota Population



NOTE: The source of information for personal income is the 60th Legislative Assembly Analysis of Legislative Changes to the Executive Budget 2007-09 Biennium--a report to the Legislative Council, May 2007. The source of information for North Dakota estimated population is the United States Census Bureau.